Random Sequences for Choosing Base States and Rotations in Quantum Cryptography

Sindhu Chitikela Department of Computer Science Oklahoma State University Stillwater, OK, USA sindhu.chitikela@okstate.edu

Abstract—This paper investigates the effect of permutations on blocks of a prime reciprocal sequence on its randomness. A relationship between the number of permutations used and the improvement of performance is presented. This can be used as a method for increasing the cryptographic strength of pseudorandom sequences.

Keywords- quantum cryptography; autocorrelation functions; d-sequences; randomness

I. INTRODUCTION

In the BB84 protocol of quantum cryptography [1], Alice chooses a random sequence of base states which are either rectilinear or diagonal. The different polarization base states used in quantum cryptography are shown in the following figure, Fig. 1.These are supposed to be randomly chosen, but no attention has been given to how these are chosen. If the cryptographic strength of choice of the sequence is weak, it could become a source of weakness within the system which can be exploited by the eavesdropper. Likewise in the three stage protocol of quantum cryptography [2]-[4], the rotations chosen by Alice and Bob which are random should be cryptographically strong.

Pseudorandom sequences that are algorithmically produced have limited cryptographic applications because the eavesdropper can readily generate them. The complexity of the generation process and the lack of correlation amongst the bits (or digits) of the sequence are important in determining the usefulness of a pseudorandom sequence. A quantum mechanical process can be used to generate a true random sequence but such a method is not always convenient.

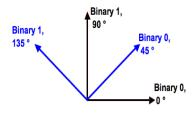


Figure 1. Base States of Polarization

Subhash Kak Department of Computer Science Oklahoma State University Stillwater, OK, USA subhashk@cs.okstate.edu

Classical random sequences also find use in quantum cryptography applications since the random base choices or rotations there, either in the BB84 protocol [1] or the three-stage protocol [2]-[4], must be generated by an algorithmic process.

To develop a method of improving the quality of pseudorandom sequences, the question of a metric for the degree of randomness must be addressed. There are several ways the randomness of a binary sequence is defined statistically [5] and from a computational complexity point of view [6]. The problem of randomness is complicated by entanglement in quantum systems [7], [8] and it shall not be considered here. One popular method of defining randomness of an *n*-bit long sequence a(i) is given by the following formula

$$R(sequence) = 1 - \frac{1}{n-1} \sum_{k=1}^{n-1} (|c(k)|)$$

where c(k) is the autocorrelation function $c(k) = 1/n \sum_{j=1}^{n} (a_j a_{j+k})$, where the sequence is represented in terms of +1s and -1s. This is intuitively satisfactory since for a completely random binary sequence this randomness measure is equal to 1 and for a constant sequence the randomness measure is 0. For a maximum length shift-register sequence of period 2^k [9], the randomness measure is 1-1/n. For good pseudorandom sequences, the randomness measure will be a number just less than 1.

Prime reciprocal sequences or d-sequences [10]-[14] have many applications and any pseudorandom sequence can be mapped to a suitable d-sequence. As seen in Fig. 2, the randomness measure gets closer to 1 as the period of the dsequence increases which is perfectly consistent with the theorem that prime reciprocal sequences are normal sequences.

A number x is simply normal in base r if in the decimal of x each of the r possible digits occur with a frequency 1/r, i.e., $\lim_{n \to \infty} \frac{n_b}{n} = \frac{1}{r}$ for all b, where the digit b occurs n_b times in the first n places and a number x is normal in base r if all of the numbers x, rx, r^2x ,... are simply normal in all of

bases r, r^2 , r^3 ,... It follows that when x is expressed as a decimal in the scale of r, every combination b_1 , b_2 , b_3 , ... of digits occurs with the proper frequencies. Thus, the property that a number is normal in base r may be reiterated by saying that all the digits 0 - (r - 1) occur with equal probability, and that each digit of the sequence is independent of every other digit. Almost all numbers are normal in any base.

Nevertheless, from a practical point of view, given prime reciprocal sequences are not entirely satisfactory. To see this first note that the prime reciprocal sequence a(i), i = 1, 2, 3, ... for prime p (that is the sequence 1/p in base 2) can be generated as $a(i) = 2^i \mod p \mod 2$ (Reference [12]):

$$b(0)=1$$

$$b(i+1) = 2b(i) \mod p$$

$$a(i)=b(i) \mod 2$$

Maximum length (with period p-1) prime reciprocal sequences are generated when 2 is primitive root of p.

Although maximum length binary prime reciprocal sequences have excellent autocorrelation properties they have the negative peak of -1 for half the period that reflects the fact that the sequence after half the period is a complementary image of the first half. As example, the binary d-sequence for 1/13 is 000100111011 where the last 6 bits are complements of the first 6 bits. This means that although the randomness measure of such sequences is high, it is not very useful in this context.

We suggest performing another transformation on the given sequence. In contrast to an earlier preliminary study [15] where groups of bits were mapped to a single bit based on plurality of 0s or 1s to improve autocorrelation properties, here we consider the effect of block permutations on autocorrelation. A number of different random permutations are applied to the blocks of the candidate pseudorandom sequence. We will show that doing so improves the autocorrelation performance considerably. The specific questions that are answered in this paper include a relationship between number of different permutations used and the improvement of performance.

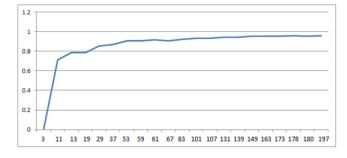


Figure 2. Randomness measure of prime reciprocal sequences to 200

II. CHOOSING BLOCKS FOR PERMUTATION

A d-sequence can be divided into either even number of blocks or odd number of blocks. The performance of the permutation for the d-sequences does depend on whether the number of blocks is even or odd. For example, the d-sequence of the prime number 1277 can be divided into blocks in a variety of ways as 1276 has factors 2, 4, 11, and 29. Here we will consider the division of 1276 into 58 blocks of size 22 bits or 319 blocks of size 4 bits.

In the general case, the sequence *S* can be represented as the concatenation of blocks $S_1S_2S_3S_4...$ We represent an n-permutation by the operator $P_n = P_1P_2P_3...$ so that the permutations P_1 , P_2 , P_3 ,... are applied in sequence. For example, 3-permutation P_3 will work as follows:

$$P_3(S) = P_1(S_1) P_2(S_2) P_3(S_3) P_1(S_4) P_2(S_5) P_3(S_6) \dots$$

III. EXPERIMENTS

A. Example 1

In the first experiment, we consider the d-sequence of length 1276 which is divided into 58 blocks that is S_1 , S_2 , S_3 ... S_{58} . We generated a random permutation, P of size 22. This permutation, P is applied on all the 58 blocks of the d-sequence. If the position of each digit is represented with the help of an alphabet as follows.

1	0	1	0	1	0	0	1	1	0	1	1	0	1	1	1	1	0	1	1	1 1	
a	b	с	d	e	f	g	h	i	i	k	1	m	n	0	р	q	r	s	t	u v	

P is the permutation "hajblcfedgikovusrqnpmt" and it transforms the given block to 1100110100111111011101. This random permutation "hajblcfedgikovusrqnpmt" is applied on each of 58 blocks of the sequence. We have conducted this experiment many times where the permutation P varies in each experiment.

1) Autocorrelation graphs

The average of all autocorrelation values of the experiments that we conducted many times is plotted in the graph shown in Fig. 3

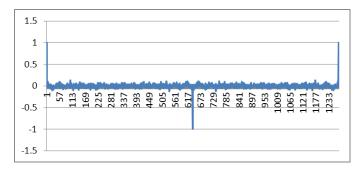
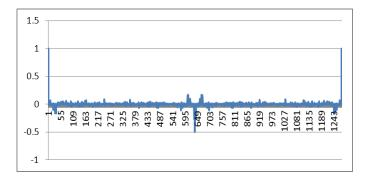


Figure 3. Autocorrelation of the d-sequence with a single permutation applied on its 58 blocks of size 22 digits each

To stress the difference with odd number of blocks, we next consider 319 blocks of size 4 digits each of the d-sequence of 1277. We applied a single permutation P, on all the 319 blocks as we did in the case of even number of blocks. The graph in Fig. 4 shows the autocorrelation values of the d-sequence for odd number of blocks. As the autocorrelation function for half the period is less than what it was for the case of even number of blocks, this clearly shows that the performance of permutation process varies for even and odd number of blocks.

Next, as a continuation of the first experiment on the dsequence for even number of blocks, we generated two random permutations P_1 , P_2 of length 22 each. The permutation P_1 is applied on S_1 and the permutation P_2 is applied on S_2 . Then the same two permutations P_1 and P_2 are applied on S_3 and S_4 respectively. This is repeated for all the 58 blocks of the d-sequence. We conducted the experiment many times where the permutations P_1 and P_2 are different every time and plotted the average of the autocorrelation values in the graph shown in Fig. 5.

Next we consider four random permutations P_1 , P_2 , P_3 and P_4 . We applied the permutations P_1 , P_2 , P_3 and P_4 on S_1 , S_2 , S_3 and S_4 of the d-sequence of period 1276. Then, we applied the same four permutations, P_1 , P_2 , P_3 and P_4 on S_5 , S_6 , S_7 and S_8 respectively and this process was repeated till the end of the 58 blocks.



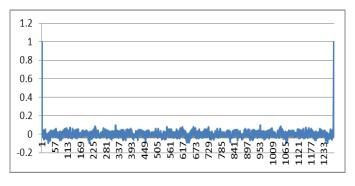


Figure 4. Autocorrelation of the d-sequence with a single permutation applied on its 319 blocks of size 4 digits each

Figure 5. Autocorrelation of the d-sequence of 1277 with two different permutations on 58 blocks of size 22 digits each

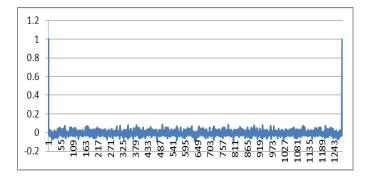


Figure 6. Autocorrelation of the d-sequence of 1277 with four different permutations on its 58 blocks of size 22 digits each

We conducted the experiment many times where the permutations P_1 , P_2 , P_3 and P_4 are different every time and plotted the average of the autocorrelation values in the graph shown in Fig. 6.

Similarly we considered five, six, seven, eight, nine and ten different permutations on the 58 blocks of the d-sequence of 1277. As a final step, we generated 58 random permutations P_1 , $P_2...P_{58}$ on S_1 , S_2 , ..., S_{58} respectively. We conducted the experiment many times where the permutations are different every time and plotted the average of the autocorrelation values in the graph shown in Fig. 7.

2) Off Peak autocorrelation for different number of permutations performed on the d-sequence of 1277

The following table, Table 1 represents the maximum autocorrelation values of the d-sequence of the prime number, 1277. These are the results observed when the above experiments of different permutations are performed on the d-sequence of 1277 which is divided into 58 blocks of size 22 digits each. Table 2 represents the maximum autocorrelation values of the d-sequence of the prime number 1277 for odd number of blocks that is 319 blocks of size 4 digits each.

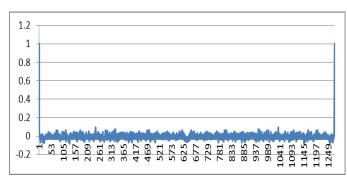


Figure 7. Autocorrelation of the d-sequence of 1277 with 58 different permutations on its 58 blocks of size 22 digits each

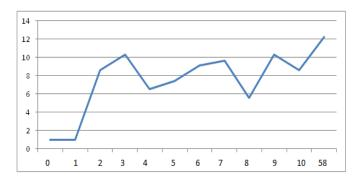
The striking difference between the two Tables if for the value at 1-permutation where for obvious reasons it makes for no improvement if the number of blocks is even. Also if the size of the blocks is small, the reduction in the value of the off-peak autocorrelation is small.

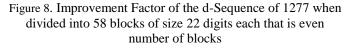
Table I. Absolute maximum of the autocorrelation values of the d-sequence of 1277 which is divided into 58 blocks of size 22 digits each that is even number of blocks

Number of different permutations	Maximum auto- correlation Value						
0	1.0						
1	1.0						
2	0.10						
3	0.09						
4	0.10						
5	0.10						
6	0.09						
7	0.10						
8	0.24						
9	0.10						
10	0.13						
58	0.08						

Table II. Absolute maximum of the autocorrelation values of the d-sequence of 1277 which is divided into 319 blocks of size 4 digits each that is odd number of blocks

Maximum auto- correlation Value						
1.0						
0.47						
0.38						
0.41						
0.24						
0.64						
0.31						
0.32						
0.37						
0.26						
0.34						
0.19						





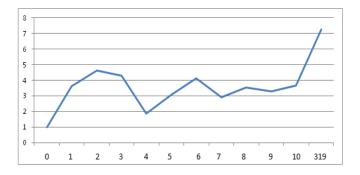


Figure 9. Improvement Factor of the d-Sequence of 1277 when divided into 319 blocks of size 4 digits each that is odd number of blocks

3) Improvement Factor

The Improvement Factor in the off-peak autocorrelation function of any d-sequence may be measured by the following formula.

Improvement Factor, I = 1/maximum (|c(k)|), $k \neq 0$

We considered the improvement factor as a measure of randomness in our experiments. Fig. 8 and Fig. 9 show the improvement factor for the d-sequence of prime 1277 for different number of permutations.

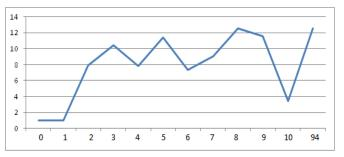


Figure 10. Improvement Factor of the d-Sequence of 1787 when divided into 94 blocks of size 19 digits each that is odd number of blocks

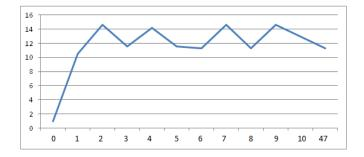


Figure 11. Improvement Factor of the d-Sequence of 1787 when divided into 47 blocks of size 38 digits each that is odd number of blocks

B. Example 2

We conducted the above experiments for a large number of primes that lead to maximum length d-sequences. Fig. 10 and Fig. 11 show the improvement factor of the permuted d-sequence of 1787. Fig. 10 shows the improvement factor of the d-sequence of 1787 where it is divided into even number of blocks that is 94 blocks of size 19 digits each. Fig. 11 shows the improvement factor of the d-sequence of 1787 where it is divided into even number of blocks that is 94 blocks of size 19 digits each. Fig. 11 shows the improvement factor of the d-sequence of 1787 where it is divided into odd number of blocks that is 47 blocks of size 38 binary digits each.

From all the above experiments it is found that the randomness of a d-sequence increases by applying permutations on its blocks. Similar results are obtained for a random sequence that is generated on a Windows PC. The above graphs show that the improvement factor is quite impressive if the block size is not too small. Several statistical tests of randomness [5] were performed on the sequences and the results were supportive of the conclusion that the sequences are cryptographically strong.

IV. CONCLUSION

We show that permutations on blocks of random sequences improve their randomness. The improvement presented in the graphs is typical of the performance of dsequences. The specific conclusion is that two or three permutations on blocks that are not too small suffice to improve the autocorrelation function of the sequence.

Cryptographically strong random sequences can be used both in BB84 and the three-stage quantum cryptography protocols. In the BB84 protocol, the sequence of rectilinear and the diagonal polarizations can be chosen based on the random sequence. In the three-stage protocol, the angles can be generated using the random sequences and one way to do this is to use decimal before the subsequence and consider it as the fractional part of the 360 degrees circle.

REFERENCES

- C. H. Bennett and G. Brassard, "Quantum cryptography: Public key distribution and coin tossing," in Proceedings of the IEEE International Conference on Computers, Systems, and Signal Processing, Bangalore, India, pp. 175–179 (IEEE, New York, 1984).
- [2] S. Kak, A three-stage quantum cryptography protocol. Foundations of Physics Letters 19: 293-296, 2006.
- [3] Y. Chen, P. Verma, and S. Kak, Embedded security framework for integrated classical and quantum cryptography in optical burst switching networks. Security and Communication Networks 2: 546-554, 2009.
- [4] S. Kak, Quantum information and entropy, International Journal of Theoretical Physics 46: 860-876, 2007.
- [5] A. Rukhin *et al*, A Statistical Test Suite for Random and Pseudorandom Number Generators for Cryptographic Applications. NIST, 2010.
- [6] A.N. Kolmogorov, Three approaches to the quantitative definition of information. Problems Inform. Transmission 1 (1): 1–7, 1965.
- [7] S. Kak, Active agents, intelligence, and quantum computing. Information Sciences 128: 1-17, 2000.
- [8] S. Kak, The universe, quantum physics, and consciousness. Journal of Cosmology 3: 500-510, 2009.
- [9] S. Golomb, Shift Register Sequences. San Francisco, Holden–Day, 1967
- [10] S. Kak and A. Chatterjee, On decimal sequences. IEEE Transactions on Information Theory, IT-27: 647 – 652, 1981.
- [11] S. Kak, Encryption and error-correction coding using D sequences. IEEE Transactions on Computers C-34: 803-809, 1985.
- [12] S. Kak, New results on d-sequences. Electronics Letters 23: 617, 1987.
- [13] D. Mandelbaum, On subsequences of arithmetic sequences. IEEE Trans on Computers 37: 1314-1315, 1988.
- [14] S Kak, Prime reciprocal digit frequencies and the Euler zeta function. http://arxiv.org/ftp/arxiv/papers/0903/0903.3904.pdf
- [15] S. Rangineni, Cryptographic hardening of dsequences. http://arxiv.org/abs/1106.3574